# **VSys Anywhere Filtering Webinar**

Fall 2023

Filtering is key to finding subsets of your data to work with, report on, or communicate with. While we are specifically looking at the **Person Lookup** search screen, with the **Lookup by:** *Advanced Criteria* filters for the webinar, anywhere you see the **Custom Filters** section and the **Add filter** button you can get to these filters.

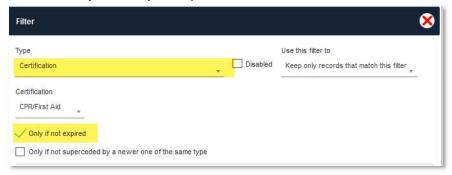
I want to find	Use the	Filter	Keep in mind	
Addresses:				
People in a certain area (and surrounding areas).	Zip/postal code proxii	mity		

### **Certifications:**

People with a valid certification.	Certification	You can only filter on one certification at a time. Can filter both "all" or "have".  Tip: Check Only if not expired to get the valid ones.
People without a valid certification (missing entirely or expired.	Certification expired or missing	Only on missing or expired.

### Example:

If I wanted to find everyone with a valid CPR/First Aid credential, I would use the **Certification** filter, and check the **Only if not expired** option.



#### **Dates:**

People who started with your	Date person active	This looks at the person's
organization in a specific date		active date. Depending on
range.		your use the <b>Date person</b>
		started or Date person
		created fields might be



		better. Tip: Or for when a person started logging hours, see First volunteer hours, below,
When the person's profile was created in VSys.	Date person created	This is the date the record was created in VSys. After a conversion, this will be the transfer date, but going forward will be application creation or data entry date.
Who has a service anniversary.	Date person active/Date person created	Tip: Check the <b>Ignore year portion of the date</b> to use just the month/day part of the date.

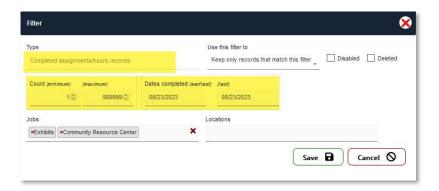
#### **Hours:**

The hours filters are your "evidence" filter, telling you who actually showed up and their history.

Which volunteers showed up	Completed	Use a count of 1 or more
and for what.	assignments/hours records	hours to get people who
		have hours recorded for that
		timeperiod.
Who hasn't come in in the last 30/60/90 days.	Last volunteer hours	Tip: Remember with this one to watch your Status exclusion filters. You may or may not want to exclude people who are on Leave of absence.
People who forgot to check out and were automatically signed out of the kiosk.	Automatically checked out hours records	Use your <b>Count</b> filters to get your repeat offenders.

## Example:

Let's say we had a Measles exposure risk. If we look for everyone who had a completed shift on August 23, in specific jobs/service areas we can find all the people who might have been exposed.





This is also a useful filter if you're trying to find everyone who actually worked a special event.

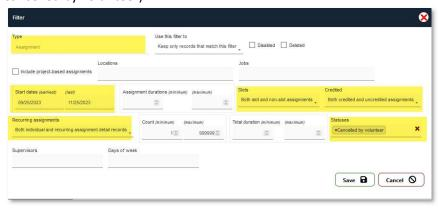
#### **Assignments:**

Remember, assignments are "predictive" – who is "supposed" to be here. The Hours filters tell you who was here.

People who have a certain assignment.	Assignment	Recurring assignments sub- filter lets you pick the big assignment or the details. Use the <b>Status</b> filter to get the unusual detail records
People who have a certain association.	Job association	
People who are "connected" to a job.	Assignment and/or job association	Tip: This tends to be my favorite unless you use Assignments or Associations exclusively or want just one of those sub-groups. This pulls the combination to get everyone connected to a job.

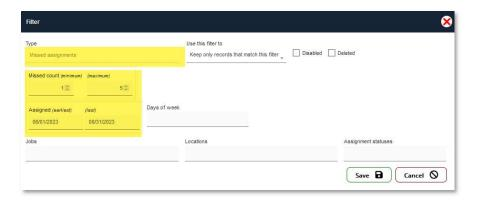
## Example:

I want to know who has cancelled or called out for the next two months. By picking my jobs and combining that with a date range and status I can see all the volunteers who have cancelled (Status – cancelled by volunteer).



Or maybe you're looking for who missed assignments for some of your shifts.





## Other:

People who submitted a specific application from in certain time.	Application form	
People who were sent a specific letter/People who were not sent a specific letter.	Letter sent	Tip: Use the top drop-down to either resend a letter or to send it to the folks who didn't receive it yet.
People who have signed up for or who have taken a certain training.	Training	
People on a list.	Lists	Lists can be useful when people don't have something else in common. By putting them on a standard or temporary list you can use that as the filter.

## **Personal properties:**

People who have a birthday next month.	Date of birth	Remember to check the Ignore year portion of date. You probably don't have any people who haven't been born yet if you used the default dates.
Our VSys users in the office.	Security user	This filter pulls people who have VSys administrator accounts.
People with	Custom field	If you are using custom fields to track something that doesn't have another place in VSys, you probably need to report on it. The options here



will vary depen	ding on
whether it is a y	/es/no,
checklist, text, i	number or date
field.	

#### Status:

Who was active on December 31 <sup>st</sup> 20XX.	Status on a specific date	This filter allows you to pick a specific date. Note it is
		dependent on tracing being enabled in your system.
How many people I have who	Active status = Active	This will get you a count of
are active		everyone with the status of
		active in their profile, but
		make sure this meets your
		definition of "Active" for
		reporting. You might need to
		include more statuses or add
		a filter for completed hours.

## **Stacked Filters:**

Who was <b>some active status</b> during a specific time	Status at any point during date range + Date created	Use the active status in a date range but also the date created filter with no start date but an end date of the end of the period you're looking for. This one is always tricky because you need multiple filters to get the information accurately.
People who aren't listed with an approved application, but who are volunteering.	Application + Last hours	Look for applications with a status other than "approved" and hours.

# Filtering for "missing" information:

It's easy for the computer to look for existing information, but harder to find "empty" pieces. There are a few "missing" filters – Certifications, Email, Web/kiosk passwords. But if you're trying to find other missing information it can be done with an Intellilist.





We talked about the filters we looked at as being "and" filter (Keep only records that match this filter). But there are more complicated options. We can use one filter to find everyone in the system, then subtract (Exclude) everyone who meets another filter to make a list of the remaining people as people who are missing that information. Or create results that add two filters together instead of making the results match all the filters.

