Job slots and scheduling March 2016

Job slots

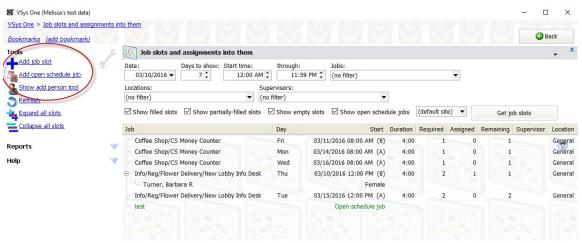
Job slots are a way of building out what you need in a schedule. While assignments tell who you have coming to do a task, slots are the opposite - where you need people to do a task.

Job slots and assignments into them tool

This tool gives you a "grid" of the slots in your system.

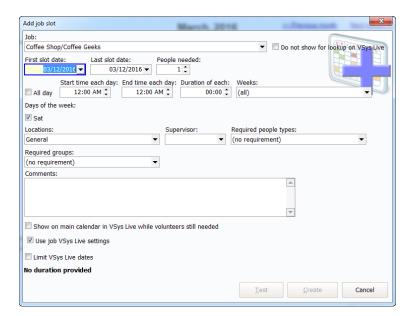
How to read it:

- o Required How many people you want doing the task
- o Assigned How many people are scheduled
- Remaining How many people you still need.



Creating slots:

Use the **Add job slot** link on the top left or right-click in the grid for similar options. You'll note the box to create a job slot looks a lot like the recurring assignment rules.

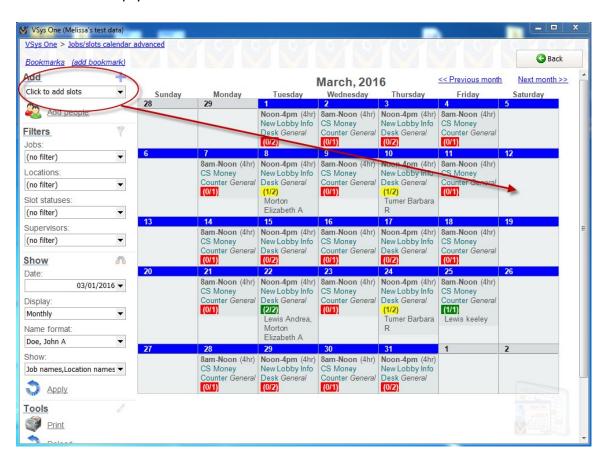


Job slots calendar tool (advanced)

This version gives you a calendar tool to visually see the schedules.

How to read it:

- Green filled or overfilled
- Yellow partially filled
- o Red empty

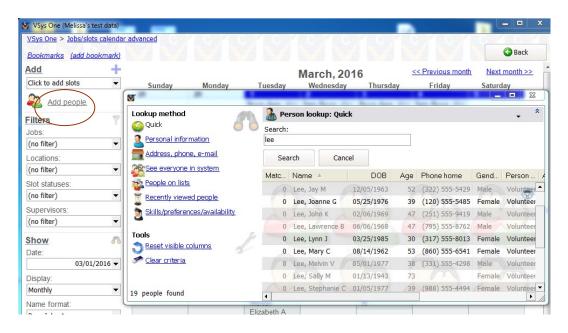


Creating slots:

Start from the **Click to add slots** dropdown and select the job.

Drag it where you want it on the calendar.

Adding People: Use the Add people link



One time:

- Click on Add people
- Look up the person
- Drag someone into the slot

Recurring Assignments:

- Click on Add people
- Look up the person
- Drag them onto an empty part of the grid and select what type of assignment

